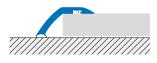
The LEVELTEC RP edge profiles can be used as trimming or to join floor types of different thicknesses. This profile section hides tile and carpet edge imperfections. LEVELTEC RP profiles have a sectional height ranging from 3/16" to 1/2" (4.5 to 12.5mm) and can compensate for elevation differences of 1/8" to 17/32" (3 to 14mm).

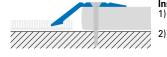
This product is equipped with heavy-duty adhesive, ready for installation. It is also available in a pre-drilled version, fastened with flathead screws.

leveltec RP




Installation of self-adhesive version: Make sure the base is solid, flat, level, 1)

- Clean, and dry. Cut the profile to the desired length and remove adhesive backing. Press uniformly downwards on to the 2)
- 3) profile to apply. Do not hammer.



Installation of pre-drilled version:

Cut the profile to the desired length and mark the position of the pre-drilled holes. Fasten with flathead screws.



Material[.] Extruded Brass

Finish: Polished (OL*)

Length: 2.70 meters

Material: Extruded Brass

Material: Extruded Brass

△: 35-7/16" / 4' 5" (0.90 / 1.35 meters)

Finish: Polished (OL*)

Length: 2.70 meters -: 35-7/16'' / 4' 5'' (0.90 / 1.35 meters)

Finish: Polished (OL*)

HxB = in

3/16x1-1/4

5/16x1-3/8

3/8x1

mm

4.5x32 RP 50

8x34 RP 80

10x25 RP 100 OLA

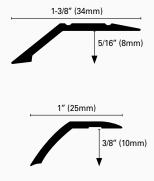
+ profilitec

LEVELTEC RP-OL* Polished Brass

This profile is available in different heights, suitable for edging most types of flooring.

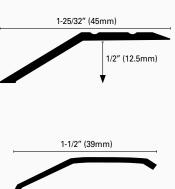
Due to its reversible shape, the RPR 39 profile can be used on both sides, joining floor thicknesses from 5/16" to 17/32" (8 to 14mm).

Available in self-adhesive (A*A) and (A*F) versions.



1-1/4" (32mm)

▼ 3/16" (4.5mm)



Material: Extruded Brass	1/2x1-25/32	12.5x45	RP	125	OLA	OLF
Finish: Polished (OL*)						
Length: 2.70 meters Δ: 35-7/16'' / 4' 5'' (0.90 / 1.35 meters)						
Material: Extruded Brass	1-1/2	39	RPR	39	OLA	OLN
Finish: Polished (OL*)						
Length: 2.70 meters Δ: 35-7/16'' / 4' 5'' (0.90 / 1.35 meters)						

Art. Adhesive Drilled

OLA

OL F

OLF

OLF

OLA

: Pre-cut length available in SELFLINE kit L = 35-7/16" / 4' 5" (0.90/1.35m)

floor covering junction on existing floors